Axcess[™] 6800 Series Automated Locker Solutions

Powered by Apex Connect n' Go™ Technology



Outdoor solutions for no-wait order pickup and returns

Quick, Secure Access

Customers access their order compartment(s) with a unique pickup code

Optimal Compartment Sizes

A wide choice of configurations to accommodate many products and shelf heights

Flexible Configurations

Add up to three satellite lockers to right or left of customer interface

Accessible Accommodations

A variety of features provide accommodations for users with disabilities

IP24 Rated

Resists rain, moisture and particle infiltration of 12.5 mm or larger

Withstands Heat and Cold

Operates in temperatures from -10° F/-23° C* to 110° F/43° C with optional heater fan *Without heater fan: 40° F/4° C to 110° F/43° C

Supports a Wide Range of User ID

Choose from barcode, magnetic stripe, proximity card or keypad entry

Optional Front and Side Skirts

Provides a more streamlined appearance



* Shown with optional skirt

Offer 24/7 e-commerce order pickup and returns

Meet your customers' needs 24/7 by providing convenient self-serve pickup and returns. Optional automated data exchange with your POS or e-commerce system.

Remote dispensing convenience

Keep supplies stocked and secure, and always know who's using what, when and where.

Reusable asset check-out/check-in

Keep handheld devices and tools ready to work, keep track of who's using them, and when they're returned.

Create a dazzling brand experience

Get creative with optional eye-catching colors and graphics to reinforce your brand and stand out in any environment.

COMPARTMENT OPTIONS

Choose from five compartment sizes and multiple configurations to enhance order fulfillment.



Axcess 6800 Series | Streamline Order Pickup and Returns



Stand-Alone Lockers

Includes customer interface

Width: 31" / 787 mm Height: 79" / 2006 mm **Depth:** 31" / 787 mm Weight: 350 lbs. / 159 kg

Electrical:

115-230VAC/50-60Hz/1.25-2.5A

(4) c(4) C E FC.

Compartment Interiors* ($W \times H \times D$)

6" Door: 11.1" × 4.8" × 23.1" / $282 \text{ mm} \times 122 \text{ mm} \times 586 \text{ mm}$

12" Door: 11.1" × 10.8" × 23.1" / 282 mm × 274 mm × 586 mm

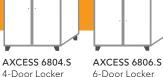
18" Door: 11.1" × 16.8" × 23.1" / 282 mm × 427 mm × 586 mm

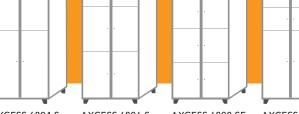
24" Door: 11.1" × 22.8" × 23.1" / 282 mm × 579 mm × 586 mm

36" Door: 11.1" × 34.8" × 23.1" / 282 mm × 884 mm × 586 mm

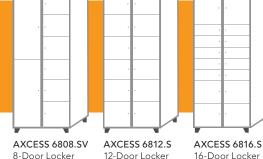
45 lbs. / 20 kg

*Bottom Row Depth: 20.2" / 488 mm Compartment Weight Capacity:





AXCESS 6808.SE AXCESS 6808.SH 8-Door Locker 8-Door Locker



Satellite Lockers

Add up to three satellite lockers to right and/or left of customer interface*

Width: 31" / 787 mm Height: 79" / 2006 mm **Depth:** 29" / 77 mm Weight: 350 lbs. / 159 kg

Optional bolt-down kit sold separately. Standard color is black. Optional private branding and custom colors available for an additional cost.

*Configurations vary. Consult your sales representative for details.



Apex Cloud™ Real-Time Visibility and Control

Get a single, unified transaction platform to track, manage and report your business from anywhere. See package pickup/drop-off times, compartment usage trends and more.









Apex Connect n' Go™ Technology Makes It Easy to Implement

All Apex devices are easy-to-use Internet appliances (MS Windows-free). They're powered by our Connect n' Go™ Technology, so you simply plug the device into a power supply, connect to the Internet and you're ready to go.

Easy to Use. Easy to Implement. Easy to Afford.

Imagine the Possibilities™

ApexOrderPickup.com | info@apexorderpickup.com

